

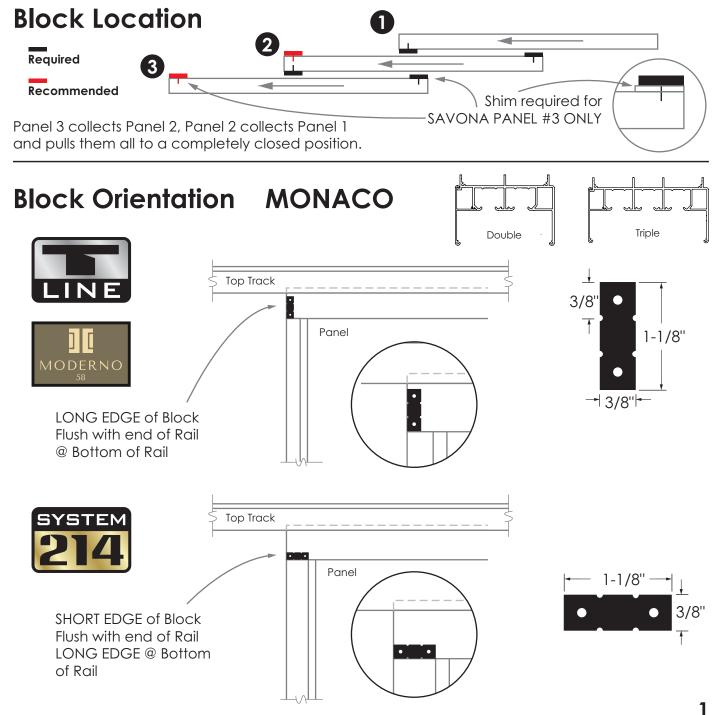


## **COLLECTOR BLOCK INSTALLATION**

Riviera Glass Divider "Collector Blocks" are designed to assist in closing multi-panel sets of sliding door panels by collecting each panel they pass by. When closing the set, the outermost panel will inter-lock with the next panel, and pull it along to its resting position. To re-open, with all required and recommended blocks installed, pushing the outermost panel will collect all panels as a group. Panels will be staggered in the fully open position.

Below you'll find instructions for installing the blocks. Pay close attention to identify your track series (Monaco or Savona), and the correct location and orientation on the panel. Peel and stick the block in place as illustrated, then install self tapping screws to permanently secure. Pre-drilling is not necessary.

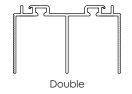
**IMPORTANT:** Read these instructions completely before beginning any installation.

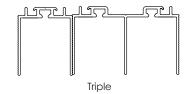


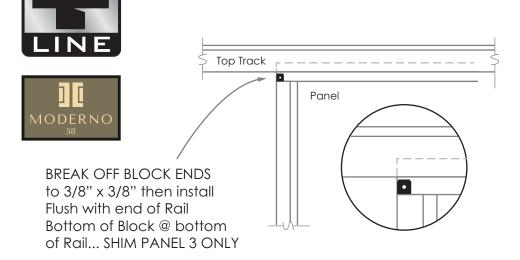


## **COLLECTOR BLOCK INSTALLATION CONTINUED**

## **Block Orientation SAVONA**







BREAK OFF at notches to yield 2 Collector blocks (discard middle section)

